

<u>English</u>

Activity-1

We take care to keep our homes clean, but what about roads, gardens, parks and railway stations? Is it not our duty to keep these places clean too? There are many who think it is their right to throw litter on the streets.





Do you see litter on the streets when you go out? How does it make you feel? How do you think tourists feel when they see litter while visiting our country? Mention two ways that the streets can be kept cleaner. Show through the pictures that how can you make you city clean. Do this activity on A4 size sheet.

Learning Outcomes

- 1.Students will be able to express their views in their own words.
- 2.Development of vocabulary
 - 3. They will understand the value of cleanliness and hygiene.

Activity-2

Read famous fairy tales like Cinderella, Snow White, Pinocchio etc.





Write ten new words from any one story.

Arrange these words in alphabetical order and then write their meanings. Do this activity on A4 size sheet.

௸௸௸௸௸௸௸௸௸௸௸௸௸௸௸௸௸௸௸௸௸௸௸௸௸௸௸௸௸௸௸௸௸௸௸

Learning Outcomes

- §1.Students will help Reading Habit.
 - 2. The vocabulary of students will be strengthened.
- 3.Students will be able to comprehend the text.

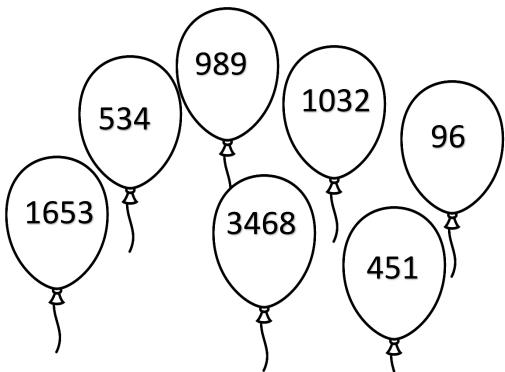
Maths

5 Activity 1

Find different ways to make the numbers 640, 5280, 4065, 3525 (Using Addition).

Activity 2

Even and Odd Party! Colour the Even number Balloons in Red and Odd
Number Balloons in Yellow.



Also Arrange these balloons in Ascending and Descending order.

Do both the activities (1 and 2) on coloured A4 size sheet.

Learning Outcome of the Activities

Students will be able to read and write the 4-digit numbers and solve simple daily life problems using addition with and without regrouping.

<u> E.V.S</u>

Activity 1

Collect few seeds of some plants and paste them on a4 size sheet. Then differentiate the edible and inedible ones.

LO of the Activity-1

- \star 1.Students will be able to understand that seeds can be of different shapes, sizes and colours.
- 2.Fruits have seeds inside them.
 - 3. The seeds which we eat are called edible seeds.

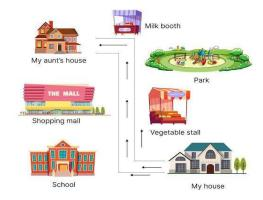
For example, wheat, rice etc.

4. The seeds that we do not eat are called inedible seeds.

For example, apple, lemon etc.

Activity - 2

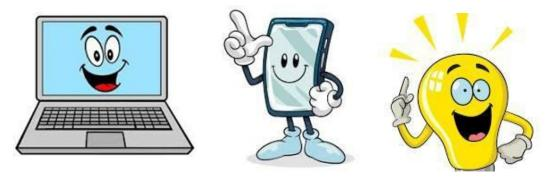
© Draw a map of the room the activity on a4 size of the activity of 6 Draw a map of the route from your house to your school showing important landmarks. Do the activity on a4 size sheet.



- 1.Students will be able to understand that Map is a drawing of an area.
- $lackbr{6}$ 2.Maps help us to know the routes of an area, landmarks, location of a building etc.

🂆 विषय हिंदी

1.आधे चार्ट पेपर पर कंप्यूटर, मोबाइल, टीवी, बल्ब, टेलीफोन आदि चित्रों के सहित जिन्होंने इनका आविष्कार किया है उनके नाम लिखिए ओर उनमें से किसी एक के विषय में पांच पंक्तियाँ लिखें।



आपको किस तरह के खेल पसंद है। आप किस तरह के खेल खेलना पसंद करते हैं। उन खेलों में से किसी एक खेल के बारे में चित्रों सहित उसके फायदे लिखिये आधे चार्ट पेपर पर। 



- विद्यार्थियों को कंप्यूटर, मोबाइल आदि के आविष्कारों के बारे में जान पाएंगे।

- शिक्षण विधि

 1 विद्यार्थियों को कंप्यूटर, मोबाइल आदि के आविष्कारों के बारे में जान पाएंगे।

 2 मोबाइल, टीवी आदि के लाभ और हानि की जानकारी जान पाएंगे।

 3 मन पसंदीदा खेल खेलने से शरीर सवस्थ रहता है।

 4 व्यायाम, योगा, सैर, कोई खेल खेलना आदि सेहत के लिए काफी लाभदायक होता है और आप तंदुरुस्त और चुस्त महसूस करते हैं।

 8 अंतर महसूस करते हैं।

 8 Page II